# Learning local shape descriptors from part correspondences with multi-view convolutional networks

HAIBIN HUANG, University of Massachusetts Amherst EVANGELOS KALOGERAKIS, University of Massachusetts Amherst SIDDHARTHA CHAUDHURI, IIT Bombay DUYGU CEYLAN, Adobe Research VLADIMIR G. KIM, Adobe Research ERSIN YUMER, Adobe Research

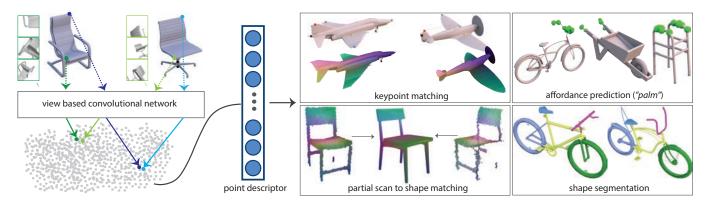


Fig. 1. We present a view-based convolutional network that produces local, point-based shape descriptors. The network is trained such that geometrically and semantically similar points across different 3D shapes are embedded close to each other in descriptor space (left). Our produced descriptors are quite generic — they can be used in a variety of shape analysis applications, including dense matching, prediction of human affordance regions, partial scan-to-shape matching, and shape segmentation (right).

We present a new local descriptor for 3D shapes, directly applicable to a wide range of shape analysis problems such as point correspondences, semantic segmentation, affordance prediction, and shape-to-scan matching. The descriptor is produced by a convolutional network that is trained to embed geometrically and semantically similar points close to one another in descriptor space. The network processes surface neighborhoods around points on a shape that are captured at multiple scales by a succession of progressively zoomed out views, taken from carefully selected camera positions. We leverage two extremely large sources of data to train our network. First, since our network processes rendered views in the form of 2D images, we repurpose architectures pre-trained on massive image datasets. Second, we automatically generate a synthetic dense point correspondence dataset by non-rigid alignment of corresponding shape parts in a large collection of segmented 3D models. As a result of these design choices, our network effectively encodes multi-scale local context and fine-grained surface detail. Our network can be trained to produce either category-specific descriptors or more generic descriptors by learning from multiple shape categories. Once trained, at test time, the network extracts local descriptors for shapes without requiring any part segmentation as input. Our method can produce effective local descriptors even for shapes whose category is unknown or different from the ones used while training. We demonstrate through several experiments that our learned local descriptors are more discriminative

CCS Concepts: • Computing methodologies → Shape modeling; Shape analysis; Neural networks;

Additional Key Words and Phrases: local 3D shape descriptors, shape matching, convolutional networks

## 1 INTRODUCTION

Local descriptors for surface points are at the heart of a huge variety of 3D shape analysis problems such as keypoint detection, shape correspondence, semantic segmentation, region labeling, and 3D reconstruction [Xu et al. 2016]. The vast majority of algorithms addressing these problems are predicated on local surface descriptors. Such descriptors characterize the local geometry around the point of interest in a way that the geometric similarity between two points can be estimated by some simple, usually Euclidean, metric in descriptor space. A large number of descriptors have been developed for specific scenarios which can encode both local analytical properties like curvature as well as some notion of the larger context of the point within the shape, such as the relative arrangement of other shape regions.

Yet the aim in shape analysis is frequently not geometric but functional, or "semantic", similarity of points and local shape regions. Most existing descriptors rely on two main assumptions: (a) one

This is the author's version of the work. It is posted here for your personal use. Not for redistribution. The definitive Version of Record is published in *ACM Transactions on Graphics*.

compared to state of the art alternatives, and are effective in a variety of shape analysis applications.

<sup>© 2017</sup> Association for Computing Machinery.

can directly specify which geometric features are relevant for semantic similarity, and (b) strong post-process regularization, such as dense surface alignment, can compensate for all situations when the first assumption fails [Xu et al. 2016]. The latter is typically computationally expensive, difficult to develop, and task-specific: it benefits greatly from access to better descriptors that reduce the post-processing burden. In this work, we challenge the first assumption. As several examples in this paper show, it is hard to hand-craft descriptors that effectively capture functional, or "semantic" shape properties since these are often a complex function of local geometry, structure and context - for example, see the geometric and structural variability of "palm affordance" object regions in Figure 1 (i.e., regions where humans tend to place their palms when they interact with these objects). An additional challenge in this functional, or "semantic" shape analysis is that local descriptors should be invariant to structural variations of shapes (e.g., see keypoint matching and segmentation in Figure 1), and should be robust to missing data, outliers and noise (e.g., see partial scans in Figure 1).

Since it is hard to decide a-priori which aspects of shape geometry are more or less relevant for point similarity, we adopt a learning approach to automatically *learn* a local descriptor that implicitly captures a notion of higher level similarity between points, while remaining robust to structural variations, noise, and differences in data sources and representations. We also aim to achieve this in a data-driven manner, relying on nothing other than examples of corresponding points on pairs of different shapes. Thus, we do not need to manually guess what geometric features may be relevant for correspondence: we deduce it from examples.

Recent works have explored the possibility of learning local descriptors that are robust to natural shape deformations [Masci et al. 2015; Monti et al. 2017] or are adaptable to new data sources [Zeng et al. 2016]. Yet in contrast to findings in the image analysis community where learned descriptors are ubiquitous and general [Han et al. 2015; Simo-Serra et al. 2015; Yi et al. 2016], learned 3D descriptors have not been as powerful as 2D counterparts because they (1) rely on limited training data originating from small-scale shape databases, (2) are computed at low spatial resolutions resulting in loss of detail sensitivity, and (3) are designed to operate on specific shape classes, such as deformable shapes.

To overcome these challenges, we introduce a multi-scale, view-based, projective representation for local descriptor learning on 3D shapes. Given a mesh or a point cloud, our method produces a local descriptor for any point on the shape. We represent the query point by a set of rendered views around it, inspired by the approach of Su et al. [2015] for global shape classification. To better capture local and global context, we render views at multiple scales and propose a novel method for viewpoint selection that avoids undesired self-occlusions. This representation naturally lends itself to 2D convolutional neural networks (CNN) operating on the views. The final layer of the base network produces a feature vector for each view, which are then combined across views via a pooling layer to yield a single descriptive vector for the point. The network is trained in a Siamese fashion [Bromley et al. 1993] on training pairs of corresponding points.

The advantages of our approach are two-fold. *First*, the spatial resolution of the projected views is significantly higher than that of

voxelized shape representations, which is crucial to encoding local surface details while factoring in global context. *Second*, 2D rendered views are similar to natural images, allowing us to repurpose neural network architectures that have achieved spectacular success in 2D computer vision tasks. We initialize our framework with filters from a base network for classifying natural images [Krizhevsky et al. 2012], whose weights are pretrained on over a million image exemplars [Russakovsky et al. 2015].

To fine-tune the network architecture for descriptor learning, we require access to training pairs of semantically similar points. Here, we make another critical observation. Although correspondence data is available only in limited quantities, large repositories of consistently segmented and labeled shapes have recently become available [Yi et al. 2016]. We can rely on semantic *segmentation* to guide a part-aware, non-rigid alignment method for semantic *correspondence*, in order to generate very large amounts of dense training data. Our synthetic dataset of ~977M corresponding point pairs is the largest such repository, by several orders of magnitude, assembled so far for learning.

To summarize, the contributions of this paper are:

- A new point-based, local descriptor for general 3D shapes, directly applicable to a wide range of shape analysis tasks, that is sensitive to both fine-grained local information and context.
- A convolutional network architecture for combining rendered views around a surface point at multiple scales into a single compact, local descriptor.
- A method for per-point view selection that avoids self-occlusions and provides a collection of informative rendered projections.
- A massive synthetic dataset of corresponding point pairs for training purposes.

We demonstrate that our descriptors can be directly used in many applications, including key point detection, affordance labeling for human interaction, and shape segmentation tasks on complete 3D shapes. Further, they can be used for partial shape matching tasks on unstructured scan data without any fine-tuning. We evaluate our method on sparse correspondence and shape segmentation benchmarks and demonstrate that our point-based descriptors are significantly better than traditional hand-crafted and voxel-based shape descriptors.

## 2 RELATED WORK

Representing 3D geometric data with global or local descriptors is a longstanding problem in computer graphics and vision with several applications. Global analysis applications, such as recognition and retrieval, require global descriptors that map every *shape* to a point in a descriptor space. Local analysis, such as dense feature matching or keypoint detection, needs local descriptors that map every *point on a shape* to a point in descriptor space. In this section we present a brief overview of traditional hand-crafted descriptors and learned representations.

Traditional shape descriptors. Traditionally, researchers and engineers relied on their intuition to hand-craft shape descriptors. Examples of global shape descriptors include 3D shape histograms [Ankerst et al. 1999], spherical harmonics [Saupe and Vranic 2001], shape

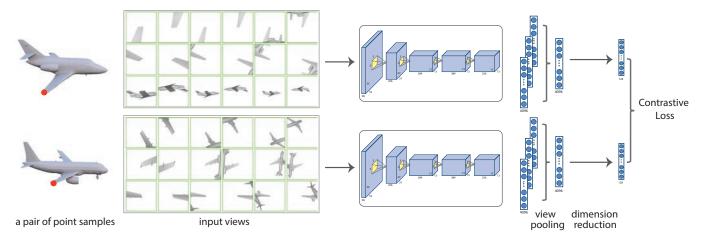


Fig. 2. Given a pair of surface points (shown in red color) on two shapes, we generate a set of rendered images that capture the local context around each point in multiple scales. Each set of images is processed through an identical stack of convolutional, pooling and non-linear transformation layers resulting in a 4096 dimensional descriptor per point. We aggregate these descriptors across all the input views by using a view pooling strategy and further reduce the dimensionality of the descriptor. We train this network with an objective function (contrastive loss) to ensure that geometrically and semantically similar (or dissimilar) point pairs are assigned similar (or dissimilar) descriptors.

distributions [Osada et al. 2002], light-field descriptors [Chen et al. 2003], 3D Zernike moments [Novotni and Klein 2003], and symmetrybased features [Kazhdan et al. 2004]. Examples of local per-point shape descriptors include spin images [Johnson and Hebert 1999], shape contexts [Belongie et al. 2002], geodesic distance functions [Zhang et al. 2005], curvature features [Gal and Cohen-Or 2006], histograms of surface normals [Tombari et al. 2010], shape diameter [Shapira et al. 2010], PCA-based descriptors [Kalogerakis et al. 2010], heat kernel descriptors [Bronstein et al. 2011], and wave kernel signatures [Aubry et al. 2011; Rodola et al. 2014]. These descriptors capture low-level geometric information, which often cannot be mapped reliably to functional or "semantic" shape properties. In addition, these descriptors often lack robustness to noise, partial data, or large structural shape variations. They frequently rely on a small set of hand-tuned parameters, which are tailored for specific datasets or shape processing scenarios. We refer the reader to the recent survey of Xu et al. [2016] for a more detailed discussion on hand-crafted descriptors.

Learned global descriptors. With the recent success of learning based methods, specifically deep neural networks, there has been a growing trend to learn descriptors directly from the data itself instead of manually engineering them. This trend has become apparent in the vision community with the proposal of both global [Krizhevsky et al. 2012] and local [Han et al. 2015; Simo-Serra et al. 2015; Yi et al. 2016] deep image descriptors.

With the availability of large 3D shape collections [Chang et al. 2015], we have seen a similar trend to learn 3D shape descriptors, mostly focusing on learning global descriptors. Early efforts involved shallow metric learning [Ohbuchi and Furuya 2010] and dictionary learning based on clustering (bags-of-words models) [Lavoue; 2012; Liu et al. 2006] or sparse coding [Litman et al. 2014]. As a direct extension of the widely successful deep learning techniques in 2D image grids to 3D, voxel-based shape representations

have been widely adopted in deep learning for 3D shape recognition [Maturana and Scherer 2015; Qi et al. 2016; Song and Xiao 2016; Wu et al. 2015]. An alternative approach is to first extract a set of hand-crafted geometric features, then further process them through a deep neural network for shape classification and retrieval [Xie et al. 2015]. Sinha et al. [2016] apply deep networks on global shape embeddings in the form of geometry images. In the context of RGB-D images, neural networks have been proposed to combine features learned from both RGB images and depth data [Bo et al. 2014; Lai et al. 2014; Socher et al. 2012]. All the above-mentioned learned global 3D features have shown promising results for 3D object detection, classification, and retrieval tasks. Our focus in this paper, on the other hand, is to learn point-based shape descriptors that can be used for dense feature matching, keypoint detection, affordance labeling and other local shape analysis applications.

Our method is particularly inspired by Su et al.'s multi-view convolutional network for shape classification [Su et al. 2015], which has demonstrated high performance in recent shape classification and retrieval benchmarks [Savva et al. 2016]. Multi-view architectures have also been employed recently for shape segmentation [Kalogerakis et al. 2017]. These architectures are designed to produce a single representation for an entire shape [Su et al. 2015], or part label confidences [Kalogerakis et al. 2017]. In contrast, our architecture is designed to produce surface point descriptors. Instead of optimizing for a shape classification or part labeling objective, we employ a siamese architecture that compares geometric similarity of points during training. Instead of fixed views [Su et al. 2015], or views selected to maximize surface coverage [Kalogerakis et al. 2017], we use local views adaptively selected to capture multi-scale context around surface points. We also propose an automatic method to create a massive set of point-wise correspondence data to train our architecture based on part-guided, non-rigid registration.

Learned surface descriptors. Recently, there have been some efforts towards learning surface point descriptors. In the context of deformable models, such as human bodies, deep learning architectures have been designed to operate on intrinsic surface representations [Boscaini et al. 2015, 2016; Masci et al. 2015; Monti et al. 2017]. The learned intrinsic descriptors produced by these architectures exhibit invariance to isometric or near-isometric deformations. However, in several shape classes, particularly man-made objects, even rigid rotations of parts can change their underlying functionality and semantic correspondences to other parts (e.g. rotating a horizontal tailplane 90 degrees in an airplane would convert it into a vertical stabilizer). Our network attempts to learn the invariance to shape deformations if and when such invariance exists. We also note that in a recent large-scale benchmark [Rodola et al. 2017], developed concurrently to our work, learning-based extrinsic methods seem to outperform learning-based intrinsic methods in the case of deformable shapes with missing parts. In another concurrent work, Yi et al. [2017] synchronize the spectral domains of shapes to learn intrinsic descriptors that are more robust to large structural variations of shapes. To initialize this synchronization, they assume pre-existing extrinsic alignments between shapes. In our case, we do not make any assumptions about consistent shape alignment or orientation.

Wei et al. [2016] learn feature descriptors for each pixel in a depth scan of a human for establishing dense correspondences. Their descriptors are tuned to classify pixels into 500 distinct regions or 33 annotated keypoints on human bodies. They are extracted per pixel in a single depth map (and view). In contrast, we produce a single, compact representation of a 3D point by aggregating information across multiple views. Our representation is tuned to compare similarity of 3D points between shapes of different structure or even functionality, going well beyond human body region classification. The method of Guo et al. [2015] first extracts a set of hand-crafted geometric descriptors, then utilizes neural networks to map them to part labels. Thus, this method still inherits the main limitations of hand-crafted descriptors. In a concurrent work, Qi et al. [2017] presented a classification-based network architecture that directly receives an unordered set of input point positions in 3D and learns shape and part labels. However, this method relies on augmenting local per-point descriptors with global shape descriptors, making it more sensitive to global shape input. Zeng et al. [2016] learns a local volumetric patch descriptor for RGB-D data. While they show impressive results for aligning depth data for reconstruction, limited training data and limited resolution of voxel-based surface neighborhoods still remain key challenges in this approach. Instead, our deep network architecture operates on view-based projections of local surface neighborhoods at multiple scales, and adopts image-based processing layers pre-trained on massive image datasets. We refer to the evaluation section (Section 6) for a direct comparison with this approach.

Also related to our work is the approach by Simo-Serra et al. [Simo-Serra et al. 2015], which learns representations for  $64 \times 64$  natural image patches through a Siamese architecture, such that patches depicting the same underlying 3D surface point tend to have similar (not necessarily same) representation across different

viewpoints. In contrast, our method aims to learn surface descriptors such that geometrically and semantically similar points across different shapes are assigned similar descriptors. Our method learns a single, compact representation for a 3D surface point (instead of an image patch) by explicitly aggregating information from multiple views and at multiple scales through a view-pooling layer in a much deeper network. Surface points can be directly compared through their learned descriptors, while Simo-Serra et al. would require comparing image descriptors for all pairs of views between two 3D points, which would be computationally very expensive.

#### 3 OVERVIEW

The goal of our method is to provide a function f that takes as input any surface point p of a 3D shape and outputs a descriptor  $X_p \in \mathbb{R}^D$  for that point, where p is the output descriptor dimensionality. The function is designed such that descriptors of geometrically and semantically similar surface points across shapes with different structure are as close as possible to each other (under the Euclidean metric). Furthermore, we favor rotational invariance of the function i.e. we do not restrict our input shapes to have consistent alignment or any particular orientation. Our main assumption is that the input shapes are represented as polygon meshes or point clouds without any restrictions on their connectivity or topology.

We follow a machine learning approach to automatically infer this function from training data. The function can be learned either as a category-specific one (e.g. tuned for matching points on chairs) or as a cross-category one (e.g. tuned to match human region affordances across chairs, bikes, carts and so on). At the heart of our method lies a convolutional neural network (CNN) that aims to encode this function through multiple, hierarchical processing stages involving convolutions and non-linear transformations.

View-based architecture. The architecture of our CNN is depicted in Figure 2 and described in detail in Section 4. Our network takes as input an unordered set of 2D perspective projections (rendered views) of surface neighborhoods capturing local context around each surface point in multiple scales. At a first glance, such input representation might appear non-ideal due to potential occlusions and lack of desired surface parametrization properties, such as isometry and bijectivity. On the other hand, this view-based representation is closer to human perception (humans perceive projections of 3D shape surfaces), and allows us to directly re-purpose image-based CNN architectures trained on massive image datasets. Since images depict shapes of photographed objects (along with texture), convolutional filters in these image-based architectures already partially encode shape information. Thus, we initialize our architecture using these filters, and further fine-tune them for our task. This initialization strategy has provided superior performance in other 3D shape processing tasks, such as shape classification and retrieval [Su et al. 2015]. In addition, to combat surface information loss in the input view-based shape representation, our architecture takes as input multiple, local perspective projections per surface point, carefully chosen so that each point is always visible in the corresponding views. Figure 2 shows the images used as input to our network for producing a descriptor on 3D airplane wingtip points.

Learning. Our method automatically learns the network parameters based on a training dataset. To ensure that the function encoded in our network is general enough, a large corpus of automatically generated shape training data is used, as described in Section 5. Specifically, the parameters are learned such that the network favors two properties: (i) pairs of semantically similar points are embedded nearby in the descriptor space, and (ii) pairs of semantically dissimilar points are separated by a minimal constant margin in the descriptor space. To achieve this, during the learning stage, we sample pairs of surface points from our training dataset, and process their view-based representation through two identical, or "Siamese" branches of our network to output their descriptors and measure their distance (see Figure 2).

Applications. We demonstrate the effectiveness of the local descriptors learned by our architecture on a variety of geometry processing applications including labeling shape parts, finding human-centric affordances across shapes of different categories, and matching shapes to depth data (see Section 7).

#### 4 ARCHITECTURE

We now describe our pipeline and network architecture (Figure 2) for extracting a local descriptor per surface point. To train the network in our implementation, we uniformly sample the input shape surface with 1024 surface points, and compute a descriptor for each of these points. We note that during test time we can sample any arbitrary point on a shape and compute its descriptor.

*Pre-processing.* In the pre-processing stage, we first uniformly sample viewing directions around the shape parameterized by spherical coordinates  $(\theta, \phi)$  (150 directions in our implementation). We render the shape from each viewing direction such that each pixel stores indices to surface points mapped onto that pixel through perspective projection. As a result, for each surface sample point, we can retrieve the viewing directions from which the point is visible. Since neighboring viewing directions yield very similar rendered views of surface neighborhoods, we further prune the set of viewing directions per surface sample point, significantly reducing the number of redundant images fed as input into our network. Pruning is done by executing the K-mediods clustering algorithm on the selected viewing directions (we use their spherical coordinates to measure spherical distances between them). We set K = 3 to select representative viewing directions (Figure 3). To capture multi-scale contexts for each surface point and its selected viewing directions, we create M = 3 viewpoints placed at distances 0.25, 0.5, 0.75 of the shape's bounding sphere radius. We experimented with various viewpoint distance configurations. The above configuration yielded the most robust descriptors, as discussed in Section 6. Increasing the number of viewing directions *K* or number of distances *M* did not offer significant improvements.

Input. The input to our network is a set of rendered images depicting local surface neighborhoods around a surface point p based on the viewpoint configuration described above. Specifically, we render the shape surface around p from each of the selected viewpoints, using a Phong shader and a single directional light (light direction is set to viewpoint direction). Since rotating the 3D shape would



Fig. 3. For a given point (in green), we show uniformly sampled viewpoints around the shape (in red). We identify the subset of these viewing directions the point is visible from (in blue). Then we perform view clustering to select 3 representative viewing directions.

result in rotated input images, to promote rotational invariance, we rotate the input images L=4 times at 90 degree intervals (i.e, 4 in-plane rotations), yielding in total  $K\times M\times L=36$  input images per point. Images are rendered at 227 × 227 resolution.

View-pooling. Each of the above input images is processed through an identical stack of convolutional, pooling and non-linear transformation layers. Specifically, in our implementation, our CNN follows the architecture known as AlexNet [Krizhevsky et al. 2012]. It includes two convolutional layers, interchanged with two pooling layers and ReLu nonlinearities, followed by three additional convolutional layers with ReLu nonlinearities, a pooling layer and a final fully connected layer. We exclude the last two fully connected layers of Alexnet, ("fc7"), ("fc8"). The last layer is related to image classification on ImageNet, while using the penultimate layer did not improve the performance of our method as shown in our experiments (see Section 6).

Passing each rendered image through the above architecture yields a 4096 dimensional descriptor. Since we have 36 rendered views in total per point, we need to aggregate these 36 image-based descriptors into a single, compact point descriptor. The reason is that evaluating the distance of every single image-based descriptor of a point with all other 36 image-based descriptors of another point (1296 pairwise comparisons) would be prohibitively expensive. Note that these 36 views are not ordered in any manner, thus there is no one-to-one correspondence between views and the image-based descriptors of different points (as discussed earlier, shapes are not consistently aligned, points are unordered, thus viewing directions are not consistent across different points).

To produce a single point descriptor, we aggregate the descriptors across the input 36 rendered views, by using an element-wise maximum operation that selects the most discriminative descriptors (largest feature entries) across views. A similar strategy of "max-view pooling" has also been effectively used for shape recognition [Su et al. 2015] - in our case, the pooling is applied to local (rather than global) image-based descriptors. Mathematically, given 36 image-based descriptors  $Y_{v,p} \in \mathbb{R}^{4096}$  of a point p for views  $v=1\dots36$ , max view-pooling yields a single descriptor  $Y_p \in \mathbb{R}^{4096}$  as follows:  $Y_p=\max(Y_{v,p})$ .

We also experimented with taking the average image-based descriptor values across views ("average" view-pooling) as a baseline. However, compared to "max" view-pooling, this strategy led to worse correspondence accuracy, as discussed in Section 6. An alternative strategy would be to concatenate all the view descriptors, however, this would depend on an ordering of all views. Ordering

the views would require consistent local coordinate frames for all surface points, which is not trivial to achieve.

Dimensionality reduction. Given the point descriptor  $Y_p$  produced by view-pooling aggregation, we further reduce its dimensionality to make nearest neighbor queries more efficient and also down-weigh any dimensions that contain no useful information (e.g. shading information). Dimensionality reduction is performed by adding one more layer in our network after view pooling that performs a linear transformation:  $X_p = W \cdot Y_p$ , where W is a learned matrix of size  $K \times 4096$ , where K is the dimensionality of the output descriptor. The output dimensionality K was selected by searching over a range of values K = 16, 32, 64, ..., 512 and examining performance in a hold-out validation dataset. Based on our experiments, we selected K = 128 (see Section 6).

## 5 LEARNING

Our learning procedure aims to automatically estimate the parameters of the function encoded in our deep architecture. The key idea of our learning procedure is to train the architecture such that it produces similar descriptor values for points that are deemed similar in geometric and semantic sense. To this end, we require training data composed of corresponding pairs of points. One possibility is to define training correspondences by hand, or resort to crowd-sourcing techniques to gather such correspondences. Our function has millions of parameters (40M), thus gathering a large enough dataset with millions of correspondences, would require a significantly large amount of human labor, plus additional human supervision to resolve conflicting correspondences. Existing correspondence benchmarks [Kim et al. 2013] have limited number of shapes, or focus on specific cases, e.g. deformable shapes [Bogo et al. 2014].

We instead generate training correspondences automatically by leveraging highly structured databases of consistently segmented shapes with labeled parts. The largest such database is the segmented ShapeNetCore dataset [Yi et al. 2016] that includes 17K man-made shapes distributed in 16 categories. Our main observation is that while these man-made shapes have significant differences in the number and arrangement of their parts, individual parts with the same label are often related by simple deformations [Ovsjanikov et al. 2011]. By computing these deformations through non-rigid registration executed on pairs of parts with the same label, we can get a large dataset of training point correspondences. Even if the resulting correspondences are potentially not as accurate as carefully human-annotated point correspondences, their massive quantity tends to counterbalance any noise and imperfections. In the next paragraphs, we discuss the generation of our training dataset of correspondences and how these are used to train our architecture.

Part-based registration. Given a pair of consistently segmented shapes A and B, our registration algorithm aims to non-rigidly align all pairs of segments with the same label in the two shapes. First, we sample 10K points  $P_A$  and  $P_B$  from their mesh representation. The points are tagged with the part labels of their corresponding faces. Let  $P_A^\ell$ ,  $P_B^\ell$  denote the sets of points originating from a pair of corresponding parts with the same label  $\ell$  in A and B respectively. For each part, we compute an initial affine transformation  $T_\ell$  for

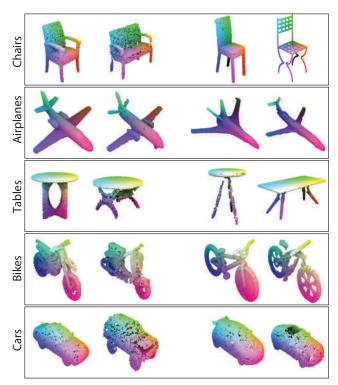


Fig. 4. Visualization of training point correspondences computed through part-based registration for pairs of shapes from ShapeNetCore. Corresponding points are shown in similar colors.

 $P_A^\ell$  so that it has the same oriented bounding box as  $P_B^\ell$ . Then for each point  $a \in P_A^\ell$ , we seek a translation (offset) o(a) that moves it as-close-as possible to the surface represented by  $P_B^\ell$ , while offsets for neighboring points in  $P_A^\ell$  are as similar as possible to ensure a smooth deformation. In the same manner, for each point  $b \in P_B^\ell$ , we compute an offset o(b) that smoothly deforms the part  $P_B^\ell$  towards  $P_A^\ell$ . To compute the offsets, we minimize a deformation energy that penalizes distances between the point sets of the two parts, and inconsistent offsets between neighboring points:

$$\begin{split} E_{def} &= \sum_{a \in P_A^{\ell}} dist^2(a + o(a), P_B^{\ell}) + \sum_{b \in P_B^{\ell}} dist^2(b + o(b), P_A^{\ell}) \\ &+ \sum_{a, a' \in N(a)} ||o(a) - o(a')||^2 + \sum_{b, b' \in N(b)} ||o(b) - o(b')||^2 \quad (1) \end{split}$$

where N(a), N(b) are neighborhoods for each point a, b respectively (in our implementation, we use 6 nearest neighbors per point), and dist computes the distance of a translated point to the closest compatible point of the other point set. The energy can be minimized using an ICP-based procedure: given closest pairs of compatible points on the two parts initially, offsets are computed by minimizing the above energy, then closest pairs are updated. The final offsets provide a dense correspondence between closest compatible points of A and B

Altough alternative deformation procedures could be used (e.g. as-rigid-as possible deformations [Sorkine and Alexa 2007; Sumner

ShapeNetCore	# shapes	# aligned	# corresponding
Category	used	shape pairs	point pairs
Airplane	500	9699	97.0M
Bag	76	1510	15.1M
Cap	55	1048	10.5M
Car	500	10000	100.0M
Chair	500	9997	100.0M
Earphone	69	1380	13.8M
Guitar	500	9962	99.6M
Knife	392	7821	78.2M
Lamp	500	9930	99.3M
Laptop	445	8880	88.8M
Motorbike	202	4040	40.4M
Mug	184	3680	36.8M
Pistol	275	5500	55.0M
Rocket	66	1320	13.2M
Skateboard	152	3032	30.3M
Table	500	9952	99.5M

Table 1. Our training dataset statistics.

et al. 2007]), we found that our technique provides satisfactory pairs (Figure 4), and is fast enough to provide a massive dataset: 100K pairs of parts with 10K points each were aligned in 12 hours on 3 CPUs with 14 hyperthreaded cores each. Table 1 lists statistics about the training dataset we created for 16 ShapeNetCore classes.

Network training. All the parameters w of our deep architecture are estimated by minimizing a cost function, known as contrastive loss [Hadsell et al. 2006] in the literature of metric and deep learning. The cost function penalizes large descriptor differences for pairs of corresponding points, and small descriptor differences for pairs of non-corresponding points. We also include a regularization term in the cost function to prevent the parameter values from becoming arbitrarily large. The cost function is formulated as follows:

$$L(\mathbf{w}) = \sum_{a,b \in C} D^2(X_a, X_b) + \sum_{a,c \notin C} \max(m - D(X_a, X_c), 0)^2 + \lambda ||\mathbf{w}||^2$$
 (2)

where C is a set of corresponding pairs of points derived from our part-based registration process and D measures the Euclidean distance between a pair of input descriptors. The regularization parameter (known also as weight decay)  $\lambda_1$  is set to 0.0005. The quantity *m*, known as margin, is set to 1 - its absolute value does not affect the learned parameters, but only scales distances such that non-corresponding point pairs tend to have a margin of at least one unit distance.

We initialize the parameters of the convolution layers (i.e., convolution filters) from AlexNet [Krizhevsky et al. 2012] trained on the ImageNet1K dataset (1.2M images) [Russakovsky et al. 2015]. Since images contain shapes along with texture information, we expect that filters trained on massive image datasets already partially capture shape information. Initializing the network with filters pre-trained on image datasets proved successful in other shape processing tasks, such as shape classification [Su et al. 2015].

The cost function is minimized through batch gradient descent. At each iteration, 32 pairs of corresponding points  $a, b \in C$  are randomly selected. The pairs originate from random pairs of shapes for which our part-based registration has been executed beforehand. In addition, 32 pairs of non-corresponding points  $a, c \notin C$  are selected, making our total batch size equal to 64. To update the parameters at each iteration, we use the Adam update rule [Kingma and Ba 2014], which tends to provide faster convergence compared to other stochastic gradient descent schemes.

Implementation. Our method is implemented using the Caffe deep learning library [Jia et al. 2014]. Our source code, results and datasets are publically available on the project page:

http://people.cs.umass.edu/~hbhuang/local\_mvcnn/.

#### **EVALUATION**

In this section we evaluate the quality of our learned local descriptors and compare them to state-of-the-art alternatives.

Dataset. We evaluate our descriptors on Kim et al.'s benchmark [Kim et al. 2013], known as the BHCP benchmark. The benchmark consists of 404 man-made shapes including bikes, helicopters, chairs, and airplanes originating from the Trimble Warehouse. The shapes have significant structural and geometric diversity. Each shape has 6-12 consistently selected feature points with semantic correspondence (e.g. wingtips). Robust methods should provide descriptor values that discriminate these feature points from the rest, and embed corresponding points closely in descriptor space.

Another desired descriptor property is rotational invariance. Most shapes in BHCP are consistently upright oriented, which might bias or favor some descriptors. In general, 3D models available on the web, or in private collections, are not expected to always have consistent upright orientation, while existing algorithms to compute such orientation are not perfect even in small datasets (e.g. [Fu et al. 2008]). Alternatively, one could attempt to consistently align all shapes through a state-of-the-art registration algorithms [Huang et al. 2013], however, such methods often require human expert supervision or crowd-sourced corrections for large datasets [Chang et al. 2015]. To ensure that competing descriptors do not take advantage of any hand-specified orientation or alignment in the data, and to test their rotational invariance, we apply a random 3D rotation to each BHCP shape. We also discuss results for our method when consistent upright-orientation is assumed (Section 6.3).

Methods. We test our method against various state-of-the-art techniques, including the learned descriptors produced by the volumetric CNN of 3DMatch [Zeng et al. 2016], and several hand-crafted alternatives: PCA-based descriptors used in [Kalogerakis et al. 2010; Kim et al. 2013], Shape Diameter Function (SDF) [Shapira et al. 2010], geodesic shape contexts (SC) [Belongie et al. 2002; Kalogerakis et al. 2010], and Spin Images (SI) [Johnson and Hebert 1999]. Although 3DMatch was designed for RGB-D images, the method projects the depth images back to 3D space to get Truncated Distance Function (TDF) values in a volumetric grid, where the volumetric CNN of that method operates on. We used the same type of input for the volumetric CNN in our comparisons, by extracting voxel TDF patches




Fig. 5. Visualization of point correspondence based on our learned descriptors for representative point-sampled BHCP shapes. Corresponding points have the same RGB color.

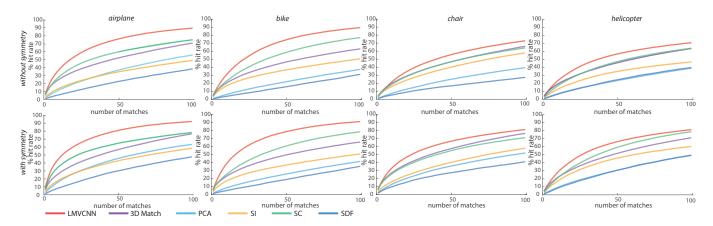


Fig. 6. CMC plots for each category in the BHCP benchmark for all competing methods (single-category training for learning methods).

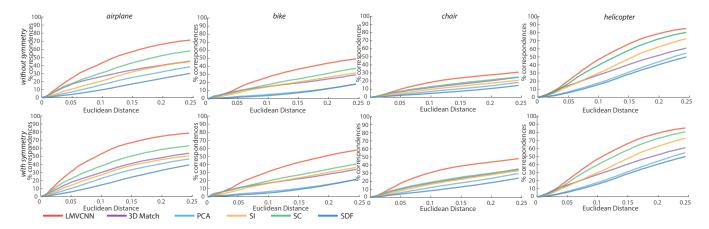


Fig. 7. Correspondence accuracy for each category in the BHCP benchmark for all competing methods (single-category training for learning methods).

around 3D surface points. To ensure a fair comparison between our approach and 3DMatch, we trained the volumetric CNN of the 3DMatch on the same training datasets as our CNN. We experimented with two training strategies for 3DMatch: (a) training their volumetric CNN from scratch on our datasets, and (b) initializing

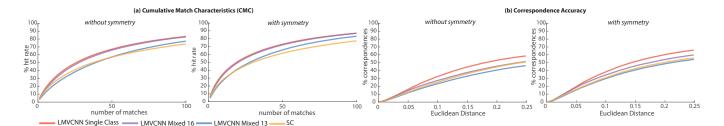


Fig. 8. Correspondence accuracy for each category in the BHCP benchmark under cross-category training.

the volumetric CNN with their publicly available model, then fine-tuning it on our datasets. The fine-tuning strategy worked better than training their CNN from scratch, thus we report results under this strategy.

Training settings. We evaluated our method against alternatives in two training settings. In our first training setting, which we call the "single-category" setting, we train our method on the point-wise correspondence data (described in Section 5) from a single category and test on shapes of the same or another category. In an attempt to build a more generic descriptor, we also trained our method in a "cross-category" setting, for which we train our method on training data across several categories of the segmented ShapeNetCore dataset, and test on shapes of the same or other categories. We discuss results for the "single-category" setting in Section 6.1, and results for the "cross-category" setting in Section 6.2.

Metrics. We use two popular measures to evaluate feature descriptors produced by all methods. First, we use the Cumulative Match Characteristic (CMC) measure which is designed to capture the proximity of corresponding points in descriptor space. In particular, given a pair of shapes, and an input feature point on one of the shapes, we retrieve a ranked list of points on the other shape. The list is ranked according to the Euclidean distance between these retrieved points and the input point in descriptor space. By recording the rank for all feature points across all pairs of shapes, we create a plot whose Y-axis is the fraction of ground-truth corresponding points whose rank is equal or below the rank marked on the X-axis. Robust methods should assign top ranks to ground-truth corresponding points.

Another popular measure is correspondence accuracy, also popularized as the Princeton's protocol [Kim et al. 2013]. This metric is designed to capture the proximity of predicted corresponding points to ground-truth ones in 3D space. Specifically, given a pair of shapes, and an input feature point on one of the shapes, we find the nearest feature point in descriptor space on the other shape, then measure the Euclidean distance between its 3D position and the position of the ground-truth corresponding point. By gathering Euclidean distances across all pairs of shapes, we create a plot whose Y-axis demonstrates the fraction of correspondences predicted correctly below a given Euclidean error threshold shown on the X-axis. Depending on the application, matching symmetric points can be acceptable. Thus, for both metrics, we discuss below results where we accept symmetric (e.g. left-to-right wingtip) matches, or not accepting them.

## 6.1 Results: single-category training.

In this setting, to test our method and 3DMatch on BHCP airplanes, we train both methods on training correspondence data from ShapeNetCore airplanes. Similarly, to test on BHCP chairs, we train both methods on ShapeNetCore chairs. To test on BHCP bikes, we train both methods on ShapeNetCore bikes. Since both the BHCP and ShapeNetCore shapes originate from 3D Warehouse, we ensured that the test BHCP shapes were excluded from our training datasets. There is no helicopter class in ShapeNetCore, thus to test on BHCP helicopters, we train both methods on ShapeNetCore airplanes, a related but different class. We believe that this test on helicopters is particularly interesting since it demonstrates the generalization ability of the learning methods to another class. We note that the hand-crafted descriptors are class-agnostic, and do not require any training, thus we simply evaluate them on the BHCP shapes.

Figures 6 demonstrates the CMC plots for all the methods on the BHCP dataset for both symmetric and non-symmetric cases (we refer to our method as 'local MVCNN', or in short 'LMVCNN'). Figure 7 shows the corresponding plots for the corresponding accuracy measure. Table 2 reports the evaluation measures numerically for all methods. According to both the CMC and correspondence accuracy metrics, and in both symmetric and non-symmetric cases, we observe that our learned descriptors outperform the rest, including the learned descriptors of 3DMatch, and the hand-engineered local descriptors commonly used in 3D shape analysis. Based on these results, we believe that our method successfully embeds semantically similar feature points in descriptor space closer than other methods. Figure 5 visualizes predicted point correspondences produced by our method for the BHCP test shapes. We observed that our predicted correspondences appear visually plausible, although for bikes we also see some inconsistencies (e.g., at the pedals). We believe that this happens because our automatic non-rigid alignment method tends to produce less accurate training correspondences for the parts of these shapes whose geometry and topology vary significantly. In the supplementary material, we include examples of correspondences computed between BHCP shapes.

# 6.2 Results: cross-category training.

In this setting, we train our method on the training correspondence data generated for all 16 categories of the segmented ShapeNetCore dataset (~977M correspondences), and evaluate on the BHCP shapes (again, we ensured that the test BHCP shapes were excluded from

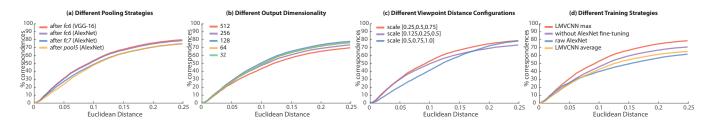


Fig. 9. Evaluation of alternative algorithmic choices on the BHCP dataset (airplanes).

Method	ours (single class)	ours ('Mixed 16')	ours ('Mixed 13')	3DMatch (single class)	PCA	SI	SC	SDF
CMC	87.1%	86.9%	83.2%	66.2%	13 39	51 207	77.3%	31 59
(symmetry)	07.170	00.976	03.270	00.276	45.5%	31.270	11.5%	34.376
CMC	83.3%	82.8%	77.4%	47.6%	39.8%	10 897	73 89	35 397
(no symmetry)	05.5%	02.0%	//.4/0	47.076	37.076	47.070	73.0%	33.376
Corr. accuracy	65.9%	59.8%	54.1%	47.6%	39.8%	10 807	56 107	25 207
(symmetry)	03.976	39.0%	J4.1 /o	47.0%	39.0%	49.0/0	30.176	33.37
Corr. accuracy	58.5%	51.3%	46.2%	40.6%	32.7%	12 107	E0 E07	28 507
(no symmetry)	36.3%	31.5%	40.2%	40.0%	34.1%	43.1%	30.3%	26.3%

Table 2. Numerical results for correspondence accuracy and CMC for all methods averaged over the BHCP dataset. We include the single-category and cross-category settings of our method. Correspondence accuracy is reported based on fraction of correspondences predicted correctly below Euclidean distance error threshold 0.25. CMC is reported for 100 retrieved matches.

this training dataset.) Figure 8(a) demonstrates the CMC plots and Figure 8(b) demonstrates the correspondence accuracy plots for our method trained across all 16 ShapeNetCore categories ("Mixed 16") against the best performing alternative descriptor (shape contexts) for the symmetric and non-symmetric case averaged over all BHCP classes (see supplementary material for plots per class). As a reference, we also include the plots for our method trained in the single-category setting ("Single Class"). We observed that the performance of our method slightly drops in the case of cross-category training, yet still significantly outperforms the best alternative method.

We further stretched the evaluation of our method to the case where we train it on 13 categories of the segmented ShapeNetCore ("Mixed 13"), excluding airplanes, bikes, and chairs, i.e. the categories that also exist in BHCP. We observe that the performance of our method is still comparable to the SC descriptor (higher in terms of CMC, but a bit lower in terms of correspondence accuracy). This means that in the worst case where our method is tested on shape categories not observed during training, it can still produce fairly general local shape descriptors that perform favorably compared to hand-crafted alternatives.

# 6.3 Results: alternative algorithmic choices.

In Figure 9, we demonstrate correspondence accuracy (symmetric case) under different choices of architectures and viewpoint configurations for our method. Specifically, Figure 9(a) shows results with view-pooling applied after the pool5, fc6 and fc7 layer of AlexNet. View-pooling after fc6 yields the best performance. We also demonstrate results with an alternative deeper network, known as VGG16 [Simonyan and Zisserman 2014], by applying view-pooling after its fc6 layer. Using VGG16 instead of AlexNet offers marginally better

performance than AlexNet, at the expense of slower training and testing. Figure 9(b) shows results with different output dimensionalities for our descriptor, and Figure 9(c) shows results with different viewpoint distance configurations. Our proposed configuration offers the best performance. Figure 9(d) shows results when we fix the AlexNet layers and update only the weights for our dimensionality reduction layer during training ("no AlexNet fine-tuning"), and when we remove the dimensionality reduction layer and we just perform view-pooling on the raw 4096-D features produced by AlexNet again without fine-tuning ("raw AlexNet"). It is evident that fine-tuning the AlexNet layers and using the dimensionality reduction layer are both useful to achieve high performance. Figure 9(d) shows performance when "average" view pooling is used in our architecture instead of "max" view pooling. "Max" view pooling offers significantly higher performance than "average" view pooling.

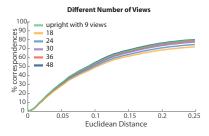


Fig. 10. Evaluation wrt various number of views, and upright orientation on the BHCP dataset (airplanes)

Figure 10 demonstrates results under different numbers of sampled views, and results assuming consistent upright orientation (i.e.

we apply random rotation to BHCP shapes only about the upright axis). The plots indicate that the performance of our method is very similar for both the arbitrary orientation and consistent upright orientation cases (slightly higher in the upright orientation case, which makes sense since the test views would tend to be more similar to the training ones in this case). In the presence of fewer sampled views (e.g. 18 or 24), the performance of our method drops slightly, which is an expected behavior since less surface information is captured. The performance of our method is quite stable beyond 30 views. Table 3 reports the execution times to compute our descriptor per point with respect to various number of views. The reported execution times include both the stage for rendering views and the stage for processing these renderings through our network. We observe that the execution time tends to scale linearly with the number of views. We also note that multiple surface points could be processed in parallel.

view size	18	24	30	36	48
execution time	0.27s	0.44s	0.51s	0.57s	0.91s

Table 3. Execution time wrt different numbers of used views

#### APPLICATIONS

In this section, we utilize our learned point descriptors for a wide variety of shape analysis applications, and evaluate with respect to existing methods, and benchmarks. Specifically, we discuss applications of our descriptors to shape segmentation, affordance region detection, and finally matching depth data with 3D models.



Fig. 11. Examples of shape segmentation results on the BHCP dataset.

Category	JointBoost our descriptors	JointBoost hand-crafted	Guo et al.
Bikes	77.3%	72.4%	69.6%
Chairs	71.8%	65.7%	60.1%
Helicopters	91.7%	91.1%	95.6%
Airplanes	85.8%	85.1%	81.7%
Average	81.7%	78.6%	76.7%

Table 4. Mesh labeling accuracy on BHCP test shapes.

Shape segmentation. We first demonstrate how our descriptors can benefit shape segmentation. Given an input shape, our goal is to use our descriptors to label surface points according to a set of part labels. We follow the graph cuts energy formulation by [Kalogerakis et al. 2010]. The graph cuts energy relies on unary terms that assesses the consistency of mesh faces with part labels, and pairwise terms that provide cues to whether adjacent faces should have the same label. To evaluate the unary term, the original implementation relies on local hand-crafted descriptors computed per mesh face. The descriptors include surface curvature, PCA-based descriptors, local shape diameter, average geodesic distances, distances from medial surfaces, geodesic shape contexts, and spin images. We replaced all these hand-crafted descriptors with descriptors extracted by our method to check whether segmentation results are improved.

Specifically, we trained our method on ShapeNetCore classes as described in the previous section, then extracted descriptors for 256 uniformly sampled surface points for each shape in the corresponding test classes of the BHCP dataset. Then we trained a JointBoost classifier using the same hand-crafted descriptors used in [Kalogerakis et al. 2010] and our descriptors. We also trained the CNN-based classifier proposed in [Guo et al. 2015]. This method proposes to regroup the above hand-crafted descriptors in a 30x20 image, which is then fed into a CNN-based classifier. Both classifiers were trained on the same training and test split. We used 50% of the BHCP shapes for training, and the other 50% for testing per each class. The classifiers extract per-point probabilities, which are then projected back to nearest mesh faces to form the unary terms used in graph cuts.

We measured labeling accuracy on test meshes for all methods (JointBoost with our learned descriptors and graph cuts, JointBoost with hand-crafted descriptors and graph cuts, CNN-based classifier on hand-crafted descriptors with graph cuts). Table 4 summarizes the results. Labeling accuracy is improved on average with our learned descriptors, with significant gains for chairs and bikes in particular.

Matching shapes with 3D scans. Another application of our descriptors is dense matching between scans and 3D models, which can in turn benefit shape and scene understanding techniques. Figure 12 demonstrates dense matching of partial, noisy scanned shapes with manually picked 3D database shapes for a few characteristic cases. Corresponding (and symmetric) points are visualized with same color. Here we trained our method on ShapeNetCore classes in the single-category training setting, and extracted descriptors for input scans and shapes picked from the BHCP dataset. Note that we



Fig. 12. Dense matching of partial, noisy scans (even columns) with 3D complete database shapes (odd columns). Corresponding points have consistent colors.

did not fine-tune our network on scans or point clouds. To render point clouds, we use a small ball centered at each point. Even if the scans are noisy, contain outliers, have entire parts missing, or have noisy normals and consequent shading artifacts, we found that our method can still produce robust descriptors to densely match them with complete shapes.

Predicting affordance regions. Finally, we demonstrate how our method can be applied to predict human affordance regions on 3D shapes. Predicting affordance regions is particularly challenging since regions across shapes of different functionality should be matched (e.g. contact areas for hands on a shopping cart, bikes, or armchairs). To train and evaluate our method, we use the affordance benchmark with manually selected contact regions for people interacting with various objects [Kim et al. 2014] (e.g. contact points for pelvis and palms). Starting from our model trained in the crosscategory setting, we fine-tune it based on corresponding regions marked in a training split we selected from the benchmark (we use 50% of its shapes for fine-tuning). The training shapes are scattered across various categories, including bikes, chairs, carts, and gym equipment. Then we evaluate our method by extracting descriptors for the rest of the shapes on the benchmark. Figure 13 visualizes corresponding affordance regions for a few shapes for pelvis and palms. Specifically, given marked points for these areas on a reference shape (first column), we retrieve points on other shapes based on their distance to the marked points in our descriptor space. As we can see from these results, our method can also generalize to matching local regions across shapes from different categories with largely different global structure. We refer the reader to the supplementary material for more results.

# 8 CONCLUSION

We presented a method that computes local shape descriptors by taking multiple rendered views of shape regions in multiple scales and processing them through a learned deep convolutional network. Through view pooling and dimensionality reduction, we produce compact local descriptors that can be used in a variety of shape analysis applications. Our results confirm the benefits of using such



Fig. 13. Corresponding affordance regions for pelvis and palms.

view-based architecture. We also presented a strategy to generate synthetic training data to automate the learning procedure.

There are a number of avenues of future directions that can address limitations of our method. Currently, we rely on a heuristic-based viewing configuration and rendering procedure. It would be interesting to investigate optimization strategies to automatically select best viewing configurations and rendering styles to maximize performance. We currently rely on perspective projections to capture local surface information. Other local surface parameterization schemes might be able to capture more surface information that could be further processed through a deep network. Our automatic non-rigid alignment method tends to produce less accurate training correspondences for parts of training shapes whose geometry and topology vary significantly. Too many erroneous training correspondences will in turn affect the discriminative performance of our



Fig. 14. Our learned descriptors are less effective in shape classes for which training correspondences tend to be erroneous.

descriptors (Figure 14). Instead of relying on synthetic training data exclusively, it would be interesting to explore crowdsourcing techniques for gathering human-annotated correspondences in an active learning setting. Rigid or non-rigid alignment methods could benefit from our descriptors, which could in turn improve the quality of the training data used for learning our architecture. This indicates that iterating between training data generation, learning, and non-rigid alignment could further improve performance. Finally, zero-shot learning techniques [Xian et al. 2017] also represent an interesting avenue to improve the generalization of data-driven surface descriptors.

# 9 ACKNOWLEDGEMENTS

Kalogerakis acknowledges support from NSF (CHS-1422441, CHS-1617333), NVidia and Adobe. Chaudhuri acknowledges support from Adobe and Qualcomm. Our experiments were performed in the UMass GPU cluster obtained under a grant from the Collaborative R&D Fund managed by the Massachusetts Technology Collabora-

#### REFERENCES

- Mihael Ankerst, Gabi Kastenmüller, Hans-Peter Kriegel, and Thomas Seidl. 1999. 3D Shape Histograms for Similarity Search and Classification in Spatial Databases. In Proc. of Inter. Symposium on Advances in Spatial Databases. 207-226.
- M. Aubry, U. Schlickewei, and D. Cremers. 2011. The wave kernel signature: A quantum mechanical approach to shape analysis. In 2011 IEEE International Conference on Computer Vision Workshops.
- S. Belongie, J. Malik, and J. Puzicha. 2002. Shape Matching and Object Recognition Using Shape Contexts. IEEE Trans. Pattern Anal. Mach. Intell. 24, 4 (2002).
- Liefeng Bo, Xiaofeng Ren, and Dieter Fox. 2014. Learning Hierarchical Sparse Features for RGB-(D) Object Recognition. 33, 4 (2014).
- Federica Bogo, Javier Romero, Matthew Loper, and Michael J. Black. 2014. FAUST: Dataset and evaluation for 3D mesh registration. In Proceedings IEEE Conf. on Computer Vision and Pattern Recognition (CVPR).
- D. Boscaini, J. Masci, S. Melzi, M. M. Bronstein, U. Castellani, and P. Vandergheynst. 2015. Learning Class-specific Descriptors for Deformable Shapes Using Localized Spectral Convolutional Networks. In SGP (SGP '15). 13-23.
- Davide Boscaini, Jonathan Masci, Emanuele RodolÃă, and Michael M. Bronstein. 2016. Learning Shape Correspondence with Anisotropic Convolutional Neural Networks.
- Jane Bromley, I. Guyon, Yann Lecun, Eduard Sackinger, and R. Shah. 1993. Signature verification using a Siamese time delay neural network.
- Alexander M. Bronstein, Michael M. Bronstein, Leonidas I, Guibas, and Maks Ovsjanikov, 2011. Shape Google: Geometric Words and Expressions for Invariant Shape Retrieval. ACM TOG 30 (2011).
- Angel X. Chang, Thomas A. Funkhouser, Leonidas J. Guibas, Pat Hanrahan, Qi-Xing Huang, Zimo Li, Silvio Savarese, Manolis Savva, Shuran Song, Hao Su, Jianxiong Xiao, Li Yi, and Fisher Yu. 2015. ShapeNet: An Information-Rich 3D Model Repository. CoRR abs/1512.03012 (2015).
- Ding-Yun Chen, Xiao-Pei Tian, Yu-Te Shen, and Ming Ouhyoung. 2003. On Visual Similarity Based 3D Model Retrieval. CGF (2003).
- Hongbo Fu, Daniel Cohen-Or, Gideon Dror, and Alla Sheffer. 2008. Upright Orientation of Man-made Objects. ACM Trans. Graph. 27, 3 (2008).
- Ran Gal and Daniel Cohen-Or. 2006. Salient Geometric Features for Partial Shape Matching and Similarity. ACM Trans. Graph. 25, 1 (2006)
- Kan Guo, Dongqing Zou, and Xiaowu Chen. 2015. 3D Mesh Labeling via Deep Convolutional Neural Networks. ACM TOG 35 (2015).
- Raia Hadsell, Sumit Chopra, and Yann LeCun. 2006. Dimensionality Reduction by Learning an Invariant Mapping. In Proc. CVPR.
- Xufeng Han, T. Leung, Y. Jia, R. Sukthankar, and A. C. Berg. 2015. MatchNet: Unifying feature and metric learning for patch-based matching. In IEEE CVPR.
- Qi-Xing Huang, Hao Su, and Leonidas Guibas. 2013. Fine-grained Semi-supervised Labeling of Large Shape Collections. ACM Trans. Graph. 32, 6 (2013).
- Yangqing Jia, Evan Shelhamer, Jeff Donahue, Sergey Karayev, Jonathan Long, Ross Girshick, Sergio Guadarrama, and Trevor Darrell. 2014. Caffe: Convolutional Architecture for Fast Feature Embedding. arXiv:1408.5093 (2014).
- Andrew E. Johnson and Martial Hebert. 1999. Using spin images for efficient object recognition in cluttered 3D scenes. IEEE Transactions on pattern analysis and machine intelligence 21, 5 (1999), 433-449

- Evangelos Kalogerakis, Melinos Averkiou, Subhransu Maji, and Siddhartha Chaudhuri. 2017. 3D Shape Segmentation with Projective Convolutional Networks. In Proc.
- Evangelos Kalogerakis, Aaron Hertzmann, and Karan Singh. 2010. Learning 3D mesh segmentation and labeling. ACM Transactions on Graphics (TOG) 29, 4 (2010), 102.
- Michael Kazhdan, Thomas Funkhouser, and Szymon Rusinkiewicz. 2004. Symmetry Descriptors and 3D Shape Matching. In SGP.
- Vladimir G. Kim, Siddhartha Chaudhuri, Leonidas Guibas, and Thomas Funkhouser. 2014. Shape2Pose: Human-Centric Shape Analysis. Transactions on Graphics (Proc. of SIGGRAPH) 33, 4 (2014).
- Vladimir G Kim, Wilmot Li, Niloy J Mitra, Siddhartha Chaudhuri, Stephen DiVerdi, and Thomas Funkhouser. 2013. Learning part-based templates from large collections of 3D shapes. ACM Transactions on Graphics (TOG) 32, 4 (2013), 70.
- Diederik P. Kingma and Jimmy Ba. 2014. Adam: A Method for Stochastic Optimization. CoRR abs/1412.6980 (2014).
- Alex Krizhevsky, Ilya Sutskever, and Geoffrey E Hinton. 2012. Imagenet classification with deep convolutional neural networks. In Proc. NIPS.
- Kevin Lai, Liefeng Bo, and Dieter Fox. 2014. Unsupervised Feature Learning for 3D Scene Labeling. In IEEE ICRA.
- Guillaume Lavoue;. 2012. Combination of Bag-of-words Descriptors for Robust Partial Shape Retrieval. Vis. Comput. 28, 9 (2012).
- Roee Litman, Alex Bronstein, Michael Bronstein, and Umberto Castellani. 2014. Supervised Learning of Bag-of-features Shape Descriptors Using Sparse Coding. Comput. Graph. Forum 33, 5 (2014).
- Yi Liu, Hongbin Zha, and Hong Qin. 2006. Shape Topics: A Compact Representation and New Algorithms for 3D Partial Shape Retrieval, In Proc. CVPR.
- Jonathan Masci, Davide Boscaini, Michael Bronstein, and Pierre Vandergheynst. 2015. Geodesic convolutional neural networks on riemannian manifolds. In Proceedings of the IEEE International Conference on Computer Vision Workshops. 37-45.
- Daniel Maturana and Sebastian Scherer. 2015. 3D Convolutional Neural Networks for Landing Zone Detection from LiDAR. In ICRA.
- Federico Monti, Davide Boscaini, Jonathan Masci, Emanuele Rodola, Jan Svoboda, and Michael M. Bronstein. 2017. Geometric deep learning on graphs and manifolds using mixture model CNNs. In Proc. CVPR.
- Marcin Novotni and Reinhard Klein. 2003. 3D Zernike Descriptors for Content Based Shape Retrieval. In *Proc. SMI*.
- Ryutarou Ohbuchi and Takahiko Furuya. 2010. Distance Metric Learning and Feature Combination for Shape-based 3D Model Retrieval. In Proc. 3DOR.
- Robert Osada, Thomas Funkhouser, Bernard Chazelle, and David Dobkin. 2002. Shape Distributions. ACM Trans. Graph. 21, 4 (2002).
- Maks Ovsjanikov, Wilmot Li, Leonidas Guibas, and Niloy J. Mitra. 2011. Exploration of Continuous Variability in Collections of 3D Shapes. ACM Trans. Graph. 30, 4 (2011).
- Charles R. Qi, Hao Su, Kaichun Mo, and Leonidas J. Guibas. 2017. PointNet: Deep Learning on Point Sets for 3D Classification and Segmentation.. In Proc. CVPR.
- C. R. Qi, H. Su, M. Nieçner, A. Dai, M. Yan, and L. J. Guibas. 2016. Volumetric and Multi-view CNNs for Object Classification on 3D Data. In IEEE CVPR. 5648-5656.
- E. Rodola, S. Bulo, T. Windheuser, M. Vestner, and D. Cremers. 2014. Dense Non-rigid Shape Correspondence Using Random Forests. In 2014 IEEE Conference on Computer Vision and Pattern Recognition.
- E. Rodola, L. Cosmo, O. Litany, M. M. Bronstein, A. M. Bronstein, N. Audebert, A. Ben Hamza, A. Boulch, U. Castellani, M. N. Do, A.-D. Duong, T. Furuya, A. Gasparetto, Y. Hong, J. Kim, B. Le Saux, R. Litman, M. Masoumi, G. Minello, H.-D. Nguyen, V.-T. Nguyen, R. Ohbuchi, V.-K. Pham, T. V. Phan, M. Rezaei, A. Torsello, M.-T. Tran, Q.-T. Tran, B. Truong, L. Wan, and C. Zou. 2017. Deformable Shape Retrieval with Missing Parts. In Eurographics Workshop on 3D Object Retrieval.
- Olga Russakovsky, Jia Deng, Hao Su, Jonathan Krause, Sanjeev Satheesh, Sean Ma, Zhiheng Huang, Andrej Karpathy, Aditya Khosla, Michael Bernstein, Alexander C. Berg, and Li Fei-Fei. 2015. ImageNet Large Scale Visual Recognition Challenge. International Journal of Computer Vision (2015).
- Dietmar Saupe and Dejan V. Vranic. 2001. 3D Model Retrieval with Spherical Harmonics and Moments. In Symposium on Pattern Recognition. 392-397.
- M. Savva, F. Yu, Hao Su, M. Aono, B. Chen, D. Cohen-Or, W. Deng, Hang Su, S. Bai, X. Bai, N. Fish, J. Han, E. Kalogerakis, E. G. Learned-Miller, Y. Li, M. Liao, S. Maji, A. Tatsuma, Y. Wang, N. Zhang, and Z. Zhou. 2016. Large-scale 3D Shape Retrieval from ShapeNet Core55. In Proc. 3DOR.
- L. Shapira, S. Shalom, A. Shamir, D. Cohen-Or, and H. Zhang. 2010. Contextual Part Analogies in 3D Objects. Int. J. Comput. Vision 89, 2-3 (2010).
- Edgar Simo-Serra, Eduard Trulls, Luis Ferraz, Iasonas Kokkinos, Pascal Fua, and Francesc Moreno-Noguer. 2015. Discriminative Learning of Deep Convolutional Feature Point Descriptors. In IEEE ICCV (ICCV '15). 9.
- K. Simonyan and A. Zisserman. 2014. Very Deep Convolutional Networks for Large-Scale Image Recognition. CoRR abs/1409.1556 (2014).
- Ayan Sinha, Jing Bai, and Karthik Ramani. 2016. Deep Learning 3D Shape Surfaces Using Geometry Images, In IEEE ECCV.
- Richard Socher, Brody Huval, Bharath Bhat, Christopher D. Manning, and Andrew Y. Ng. 2012. Convolutional-recursive Deep Learning for 3D Object Classification. In

- NIPS (NIPS'12), 656-664.
- Shuran Song and Jianxiong Xiao. 2016. Deep Sliding Shapes for Amodal 3D Object Detection in RGB-D Images. In IEEE CVPR.
- Olga Sorkine and Marc Alexa. 2007. As-rigid-as-possible Surface Modeling. In Proc.
- Hang Su, Subhransu Maji, Evangelos Kalogerakis, and Erik G. Learned-Miller. 2015. Multi-view Convolutional Neural Networks for 3D Shape Recognition. In Proc.
- Robert W. Sumner, Johannes Schmid, and Mark Pauly. 2007. Embedded Deformation for Shape Manipulation. ACM Trans. Graph. 26, 3 (2007).
- Federico Tombari, Samuele Salti, and Luigi Di Stefano. 2010. Unique Signatures of Histograms for Local Surface Description. In Proc. ECCV.
- Lingyu Wei, Qixing Huang, Duygu Ceylan, Etienne Vouga, and Hao Li. 2016. Dense Human Body Correspondences Using Convolutional Networks. In IEEE CVPR.
- Zhirong Wu, Shuran Song, Aditya Khosla, Fisher Yu, Linguang Zhang, Xiaoou Tang, and Jianxiong Xiao. 2015. 3D ShapeNets: A deep representation for volumetric shapes.. In IEEE CVPR. 1912-1920.
- Yongqin Xian, Bernt Schiele, and Zeynep Akata. 2017. Zero-Shot Learning The Good, the Bad and the Ugly. CoRR (2017).
- Jin Xie, Yi Fang, Fan Zhu, and Edward Wong. 2015. Deepshape: Deep learned shape descriptor for 3D shape matching and retrieval. In 2015 IEEE Conference on Computer Vision and Pattern Recognition (CVPR).
- Kai Xu, Vladimir G. Kim, Qixing Huang, Niloy Mitra, and Evangelos Kalogerakis. 2016. Data-driven Shape Analysis and Processing. In SIGGRAPH ASIA 2016 Courses (SA '16). ACM.
- Kwang Moo Yi, Eduard Trulls, Vincent Lepetit, and Pascal Fua. 2016. LIFT: Learned Invariant Feature Transform. In IEEE ECCV.
- Li Yi, Vladimir G. Kim, Duygu Ceylan, I-Chao Shen, Mengyan Yan, Hao Su, Cewu Lu, Qixing Huang, Alla Sheffer, and Leonidas Guibas. 2016. A Scalable Active Framework for Region Annotation in 3D Shape Collections. *SIGGRAPH Asia* (2016). Li Yi, Hao Su, Xingwen Guo, and Leonidas Guibas. 2017. Synchronized Spectral CNN
- for 3D Shape Segmentation. In Proc. CVPR.
- Andy Zeng, Shuran Song, Matthias Nießner, Matthew Fisher, Jianxiong Xiao, and Thomas Funkhouser. 2016. 3DMatch: Learning Local Geometric Descriptors from RGB-D Reconstructions. arXiv preprint arXiv:1603.08182 (2016).
- Eugene Zhang, Konstantin Mischaikow, and Greg Turk. 2005. Feature-based Surface Parameterization and Texture Mapping. ACM TOG 24 (2005).